

Poland

Market Commentary

Poland Daily

HEADLINES:

POL: In May industrial output was 29.8% up y/y and fell by 0.8% m/m. Data for May suggests that in Q2 industrial output returned to pre-covid trend and usual seasonal pattern. Output of investment goods rose by 51.3% y/y (vs 38.4% y/y decline in May 2020), production of consumer durables rose by 49.4% y/y (versus 13.6% y/y decline in May 2020), production of intermediate goods rose by 34.2% y/y (versus 13.4% y/y decline in May 2020), output of non-durable consumer goods was 12.0% up y/y (versus 8.6% y/y decline in May 2020) and production of energy-related goods was 8.8% up y/y (versus 9.9% y/y decline in May 2020). In May 2021 the strongest growth in output was reported in production of automobiles (up 103.9% y/y), computers, electronic and optical devices (up 70.2% y/y), electric machinery (up 46.1% y/y), furniture (up 41.8% y/y) and products of rubber and plastics (up 41.2% y/y).

POL: In May PPI amounted to 0.8% m/m and 6.5% y/y. On a monthly basis prices rose the most in section mining and quarrying (up 3.5% m/m), including 5.9% m/m growth in prices in metal mining and 1.8% m/m growth in prices in coal mining. In manufacturing producer prices rose the most in oil refining (up 3.1% m/m), production of metals (up 2.3% m/m), products of wood (up 1.3% m/m) and plastics (up 1.3% m/m).

THE DAY AHEAD...

POL: Construction output (May), retail sales (May)

TODAY'S FOCUS:

Today economic calendar contains Poland's construction output and retail sales data for May.

DIARY (Today)

Country	GMT	Release	DB Expected	Actual	Consensus
POL	8:00	Construction output (May)	(4.9%)	(4.7%)	(1.6%)
POL	8:00	Retail sales (May)	8.8% (18.5%)	8.4% (19.1%)	(15.7%)

Date

22 June 2021

Arkadiusz Krześniak

Chief Economist (+48) 22 579 9105 arkadiusz.krzesniak@db.com



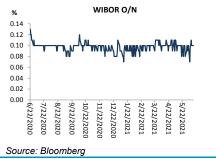
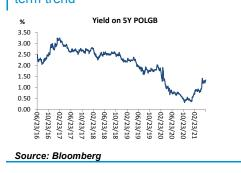


Figure 2: Yield on 5Y POLGB



Figure 3: Yield on 5Y POLGB – long term trend



Source: Deutsche Bank Estimates and Bloomberg Finance LP



Foreign Exchange

Today in the morning the zloty was 0.2% firmer versus the USD and was 0.1% firmer versus the EUR compared to the previous NBP fixing. The zloty should be moving in a range of 4.5100-4.5450 PLN per EUR today.

The USD weakened by 0.1% the EUR as US new home sales in May slightly missed market consensus forecast.

Fixed Income

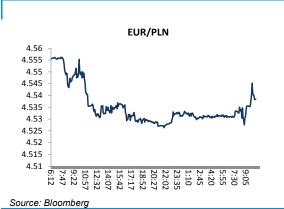
The yields on Poland's government bonds were 1bp up in 2-year sector and were 3bps up in 5-year and 10-year tenors.

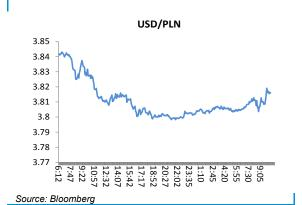
Interest Rates

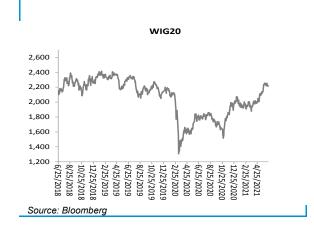
Today the O/N bid rate should be within a range of -0.12% - -0.08%. Swap rates were 9bps up in 2-year and 5-year sectors and rose by 6bps in 10-year one.

Equities

Yesterday the Dow Jones index closed 1.76% up and the S&P 500 index rose by 1.40%. Today in the morning the FTSE 100 index was 0.23% up, the CAC 40 index was 0.14% up and the DAX index was 0.34% down. The Nikkei 225 index closed 3.12% up. Today in the morning the WIG index was 0.08% down and the WIG20 index was 0.42% down.

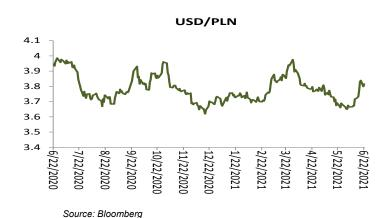






Medium term FX trends:







Appendix 1

Important Disclosures

Additional information available upon request

Deutsche Bank Polska S.A. represents that the data contained in this publication are of information nature only, and the content presented herein does not constitute an offer within the meaning of Art. 66 of the Civil Code of 23 April 1964, an invitation to offer or a recommendation to enter into any transaction. This publication may not be treated as advice and does not perform any function of advice. All information used in this publication has been obtained from generally accessible sources which are generally recognized as reliable. Deutsche Bank Polska S.A. has exercised due diligence to verify the above information and bring it up to date, but it disclaims any and all liability for its accuracy or completeness, or for any damage that the Client or third parties may incur as a result of decisions made in reliance on the information contained in this publication.

The transactions or products listed herein may not be appropriate for all investors. Before making a decision on entering into a transaction or acquiring a product the Client should, without relying only on the information provided in this publication, make an independent assessment of the economic risk of such transaction and his ability to incur it, its tax and legal nature, the legal consequences of the transaction and potential benefits and losses associated with it, as well as assess the market characteristics. The assumptions, simulations and opinions contained in this publication constitute the sole judgment of Deutsche Bank Polska S.A.'s / persons preparing it as at the date of publication of this document which is subject to change without a requirement to publish it. Any and all projections are based on assumptions pertaining to market conditions and there is no guarantee that any projected results will be achieved. Past performance is not a guarantee of future results.

Deutsche Bank Polska S.A. represents that the information presented above should not be in any case treated by the Client as Deutsche Bank Polska S.A.'s recommendation or advice. This publication may not be duplicated or distributed in any way, in particular through mass media, without the prior written consent of Deutsche Bank Polska S.A., al. Armii Ludowej 26, 00-609 Warsaw, NIP no. 676-01-07-416, District Court for the capital city of Warsaw, 12th Corporate Division of the National Court Register, file number KRS 0000022493, share capital PLN 1,744,449,384 paid up in full.

Analyst Certification

The views expressed in this report accurately reflect the personal views of the undersigned lead analyst(s). In addition, the undersigned lead analyst(s) has not and will not receive any compensation for providing a specific recommendation or view in this report. Arkadiusz Krześniak